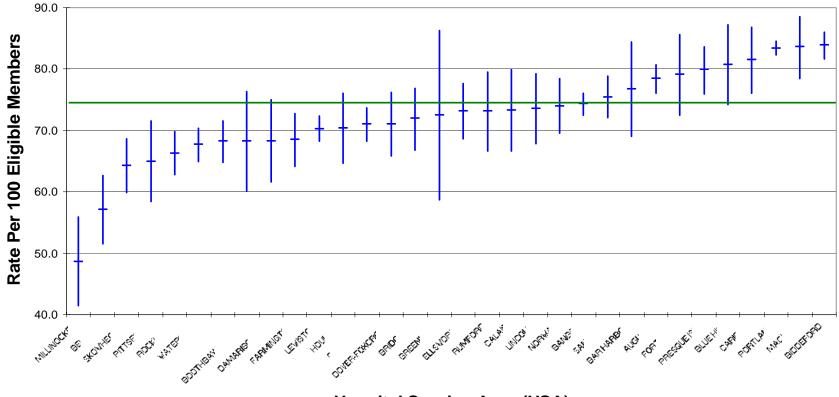
### **Regional Variation in Effective Care**

Percent of Diabetic Members Aged 18-64 Having LDL-C Test Performed Measurement Period: 7/1/2004-6/30/2005

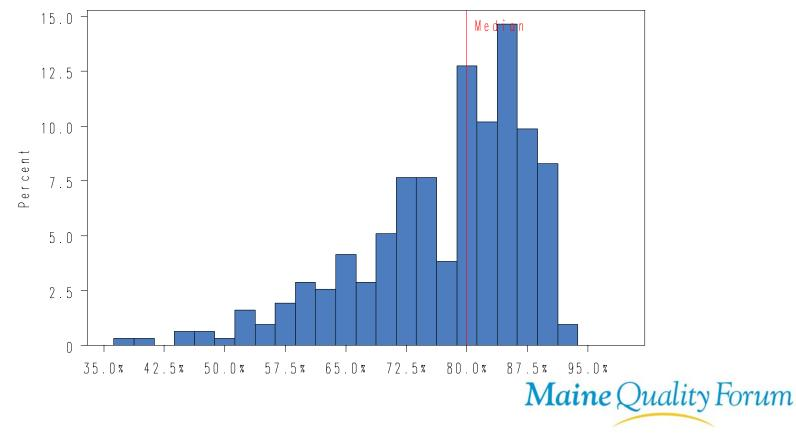


Hospital Service Area (HSA)

## PCP – HEDIS Diabetic HbA1c Testing

#### Percent of providers within performance group

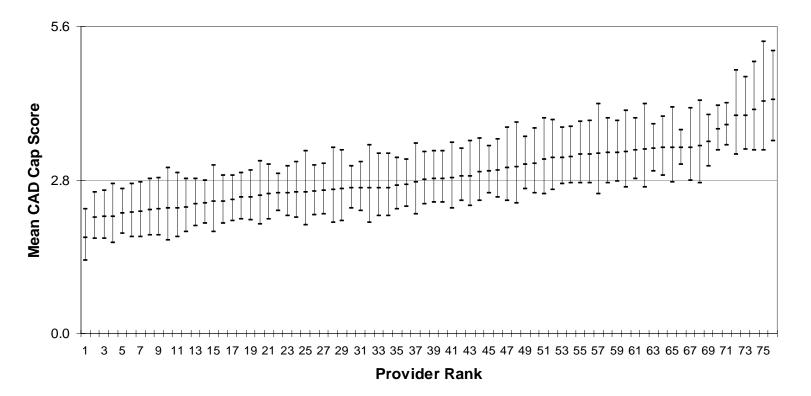
HEDIS Diabetes HbA1c



A Service of Dirigo Health

## **Provider-Level Variation** Cardiology – Effective Care (CAD Gap Score)

Coronary Artery Disease Gap in Care Score Provider Performance and Confidence Intervals (July 2004 - June 2005)

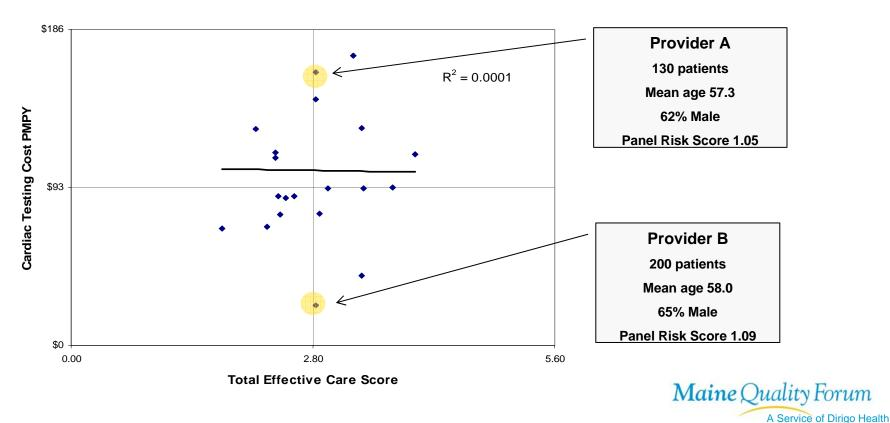




A Service of Dirigo Health

# **Cardiology Results**

- There is no correlation between delivery of effective care and efficiency performance (supply sensitive cost)
- Comparison of provider performance is revealing



Cardiology - Total Effective Care Score vs. Cardiac Testing Cost